




ZENDOME.500

Five hundred exclusive square meters for all who want to place their conference, their live concert or their gala in a much larger context.



TECHNICAL DATA	
Diameter	25 m
Height	12,70 m
Exhibition Space	491 m²
Membrane Surface	980 m²
Volume	4.090 m ³

ENTRANCE SETTINGS		
Entry	1 / opti	onal 5
Width	1	l,78 m
Width (Membrane-circular entry, measured	d at the centre)	3,96 m
Height of the entry		2,25 m
Membrane-entrance	1 / opti	onal 5
Door system (optional):		5
Height of entrance with door	2	2,10 m
Width of entrance with door	0,89 + 0,89 m / 1,25 + 0),53 m
Door-wings		2

WINDOW SETTINGS:	
Round windows	3
Round windows (transparent or white)	3
Top round windows (ventilation openings)	5
AC-openings	3
Height of panorama window	6,77 m

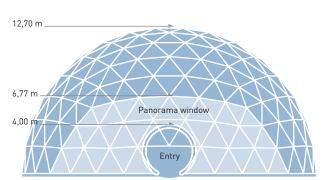
MATERIAL & DETAILS	
Number of different struts / poles	9
Min. length of struts	1.943 mm
Max. length of struts	2.619 mm
Diameter of struts	48,3 mm
Material thickness	3 mm
Number of structure feet	30
Membrane material	PVC Coated Polyester Fabrics

SAFETY:	
Windloads (dynamic pressure q = kN/m ² according to DI	N 4112) 0,8
Dynamic pressure is about (Beaufort)	12 / violent storm
Extra loads	1.050 – 1.275 kg
Number of extra loads contact points	21 – 51

© ZENDOME 2006-2010. We kindly ask for your understanding that files and content is legal property of ZENDOME GmbH. You are not allowed to transfer data or content to third parties nor copiing files and content without written permission of ZENDOME GmbH.

ZENVISION GmbH	Prenzlauer Promenade 189 D–13198 Berlin www.zenvision.de	T +49 30 473 776 20 F +49 30 473 776 29 info@zenvision.de

Front view:



LOAD PARAMETERS Structure 2.690 kg Structure feet 240 kg 1.000 kg Membrane 70 kg Circular doorway Door 97 kg 4.097 kg Complete

LOGISTIC AND STORAGE SYSTEM	
Total weight with transport stanchions	5.357 kg
Loading meters	8 m
Number of transport stanchions of frame syste	em, stackable 5 + 2
Loading weight of transport stanchion of frame	e system 3.700 kg
Tare weight of transport stanchion of frame sy	stem 120 + 50 kg
Transport stanchion of frame system (L x W x H)	2,37 x 0,87 x 1,14 m
	/ 1,39 x 0,87 x 0,85 m
Number of membrane boxes, stackable	2
Loading weight of membrane box	1.500 kg
Tare weight of membrane box	250 kg
Membrane box (L x W x H)	2,32 x 2,32 x 1,14 m
Number of doors per transport box	1
Loading weight of transport box of door	157 kg
Tare weight of transport box of door	60 kg
Transport box of door (L x W x H)	2,35 x 2,00 x 0,35 m

CONSTRUCTION / DECONSTRUCTION	
Construction time	16 – 22 h
Deconstruction time	8 – 10 h
Team size (pax)	8 – 10
Coaching (days)	3
Mobile Crane, Height / Boom	at least 30 m / 20 m

ZENDOME PLUG-IN

Ring nut inner diameter	2,5 cm
Number of plug-in use of half load (25 kg)	51
Number of plug-in use of full load (50 kg)	21

NOTES:

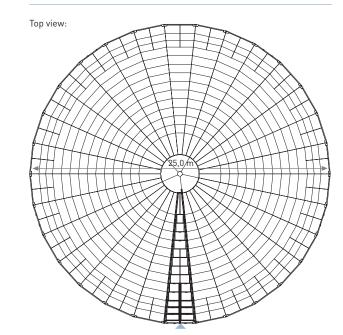
- The construction time is timed with an experienced team. For first construction calculate double the time
- Anchoring according to static calculations (earth anchors, heavy-load floor-system or loads) necessary.
- All sizes, weights and volumes listed in this table are rounded approxima-tions and may deviate due to varying materials or production processes.





ZENDOME.300M / FLOORSYSTEM

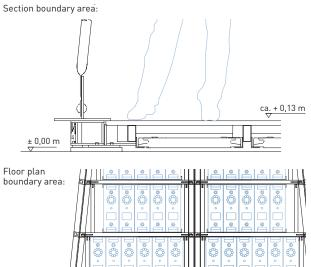
The ZENDOME.floorsystem, developed as a heavy-load floor is constructed using almost no screws. This is tidy, very chic and saves time.



SPACE	
Diameter floor-system	25 m
Height floor-system (without underpinning)	0,13 m
Length of ramps	3,2 m

MATERIAL & DETAILS	
Substructure	Steel galvanised
Ground plates	Multiplex, 21 mm, sealed edges
Number of segments	30
Number of ground boxes	570
Middle circle	six pieces
Number of radial beams	210
Number of outer beams	30
Number of foot boxes	30
Number of base discs / points of su	oport 250





LOADING PARAMETER

Weight of heavy-load floor-system	21.400 kg
Total weight of packed heavy-load floor-system	24.532 kg
Loading meter of heavy-load floor-system	19 m
Number of transport stanchions, stackable	29
Transport stanchion (L x W x H)	2,28 x 1,22 x 1,14 m
Tare weight of transport stanchion	108 kg
Necessary additional loads (DIN 4112)	720 x 25 kg
Total weight of heavy-load floor-system w. add. l	loads 39.400 kg
Number of possible ramps	1 – 5

ASSEMBLING & DISMANTLING	
Assembling time	8 – 10 h
Dismantling time	7 – 9 h
Team size (pax)	8 – 10

NOTES:

- The construction time refers to an experienced team.
 For first construction you need to calculate a longer construction time.
- In order to unload the transport rack a fork lift with min. 1500 kg load capacity is required.
- Maximum windload according to DIN 4112. According to the location and local building laws additional weights to secure system may be needed.
- Presented drawings are to express system and deviate in reality. All sizes, weights and volumes listed in this table are rounded approximations and may deviate due to varying materials or production processes.

© ZENDOME 2006-2010. We kindly ask for your understanding that files and content is legal property of ZENDOME GmbH. You are not allowed to transfer data or content to third parties nor copiing files and content without written permission of ZENDOME GmbH.

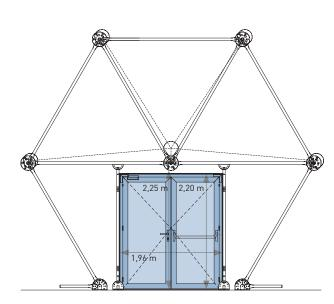




ZENDOME.500 / DOORWAY

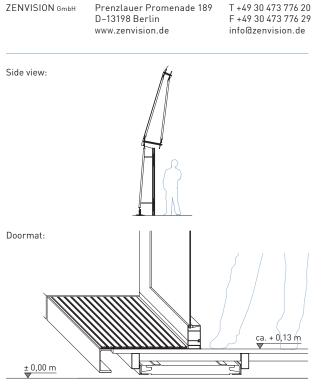
Safety and quality for high class events: All ZENDOME.doors are equipped with push-bar solutions and flexible door closing applications.

Front view:



ENTRANCE SETTINGS	
Entry	1 (5)
Width, measured at floor-level	2,40 m
Width, measured at the centre	3,86 m
Height of the entry	2,25 m
Membrane-entrance	1 (5)

DOOR SYSTEM (OPTIONAL)	
Height of entrance with door	2,10 m
Width of entrance with door	1,25 + 0,53 m / 0,89 + 0,89 m
Width (with door, measured at floor-l	level) 1,78 m
Door-wings	2



MATERIAL & DETAILS

Entry	Steel and stainless steel, powder-coated
Vertical and horizontal pole	s Stainless steel, powder-coated
Door profiles	Aluminium
Door filling	Makrolon® clear / white
Door closer	yes
Push bar	yes
Doormat, attachment for cor	necting door to floor panel 1,97 x 0,53 m

LOAD PARAMETERS

Weight door	97 kg
Measurements transport box door (one door)	2,35 x 2,01 x 0,35 m
Weight / volume transport box door (one door)	60 kg / 1,65 m³
Total weight / volume	157 kg / 1,65 m³
Weight circular entry	70 kg
Loading	On strut stanchions

NOTES:

Presented drawings are to express system and deviate in reality. All sizes, weights and volumes listed in this table are rounded approximations and may deviate due to varying materials or production processes. .

Stand: Dec. 2017

© ZENDOME 2006-2010. We kindly ask for your understanding that files and content is legal property of ZENDOME GmbH. You are not allowed to transfer data or content to third parties nor copiing files and content without written permission of ZENDOME GmbH.